

RRS Stars Conference Sydney/Brisbane December 2017 A well-funded gold explorer focused on WA's premier gold districts

Terry Topping, Executive Chairman

Disclaimer



The information contained in this confidential document ("Presentation") has been prepared by Kairos Minerals Limited (the "Company"). It has not been fully verified and is subject to material updating, revision and further amendment.

While the information contained herein has been prepared in good faith, neither the Company nor any of its shareholders, directors, officers, agents, employees or advisers give, have given or have authority to give, any representations or warranties (express or implied) as to, or in relation to, the accuracy, reliability or completeness of the information in this Presentation, or any revision thereof, or of any other written or oral information made or to be made available to any interested party or its advisers (all such information being referred to as "Information") and liability therefore is expressly disclaimed. Accordingly, neither the Company nor any of its shareholders, directors, officers, agents, employees or advisers take any responsibility for, or will accept any liability whether direct or in-direct, express or implied, contractual, tortious, statutory or otherwise, in respect of, the accuracy or completeness of the Information or for any of the opinions contained herein or for any errors, omissions or misstatements or for any loss, howsoever arising, from the use of this Presentation.

Neither the issue of this Presentation nor any part of its contents is to be taken as any form of commitment on the part of the Company to proceed with any transaction and the right is reserved to terminate any discussions or negotiations with any prospective investors. In no circumstances will the Company be responsible for any costs, losses or expenses incurred in connection with any appraisal or investigation of the Company. In furnishing this Presentation, the Company does not undertake or agree to any obligation to provide the recipient with access to any additional information or to update this Presentation or to correct any in accuracies in, or omissions from, this Presentation which may become apparent.

This Presentation should not be considered as the giving of investment advice by the Company or any of its shareholders, directors, officers, agents, employees or advisers. Each party to whom this Presentation is made available must make its own independent assessment of the Company after making such investigations and taking such advice as may be deemed necessary. In particular, any estimates or projections or opinions contained herein necessarily involve significant elements of subjective judgment, analysis and assumptions and each recipient should satisfy itself in relation to such matters.

Neither this Presentation nor any copy of it may be (a) taken or transmitted into the United Kingdom, Canada, Japan or the United States of America, their territories or possessions; (b) distributed to any U.S. person (as defined in Regulation S under the United States Securities Act of 1933 (as amended)) or (c) distributed to any individual outside Australia, Canada or Japan who is a resident thereof in any such case for the purpose of offer for sale or solicitation or invitation to buy or subscribe any securities or in the context where its distribution may be construed as such offer, solicitation or invitation, in any such case except in compliance with any applicable exemption. The distribution of this document in or to persons subject to other jurisdictions may be restricted by law and persons into whose possession this document comes should inform themselves about, and observe, any such restrictions. Any failure to comply with these restrictions may constitute a violation of the laws of the relevant jurisdiction.

Corporate Summary



ı	ASX	Shares on Issue	Options and Performance Rights on Issue	rmance Share Market Coats on Price		12-Month Range	Cash on hand	Top 50 Holders
	KAI	~795.9M	~99.8M	5.6c	~\$49M	2.0-11.8c	~\$9m	51.6%





BOARD OF DIRECTORS					
, · · ·		eneque ive Director	Neil Hutchison Non-executive Director		
MAJOR SHAREHOLDERS					
Eric Sprott / Sprott	16.4%	Tvran	na Resources Ltd 3.9%		



2	\$0.12 \$0.10	Shareprice as at: 22 November 2017				
	\$0.08				Λ.	
	\$0.06					USTED OF
	\$0.04					ASX
	\$0.02					ASX Code: KAI
		Jun Jul	Aug	Sep	Oct	Nov

Investment Overview



Pilbara Conglomerate Gold Project

- ▶ 1,158sq km of tenure at epicentre of Pilbara conglomerate gold rush
- ▶ Visible gold discovered from newly identified conglomerates at Croydon
- Major exploration programs continuing

Mount York Gold-Lithium Project (Port Hedland)

- ► Production history 125,493oz (1994-1998) at ~A\$350oz
- ▶ JORC Upgrade to 258,000oz resource¹ in 2016
- Outstanding results from recent drill programs

Roe Hills Gold Project (Kalgoorlie)

- ► Adjacent to Breaker Resources (ASX: BRB) new Lake Roe discovery
- Maiden drilling program returned significant gold mineralisation at each of the three key prospects tested
- Prospective strike length of +40km largely untested

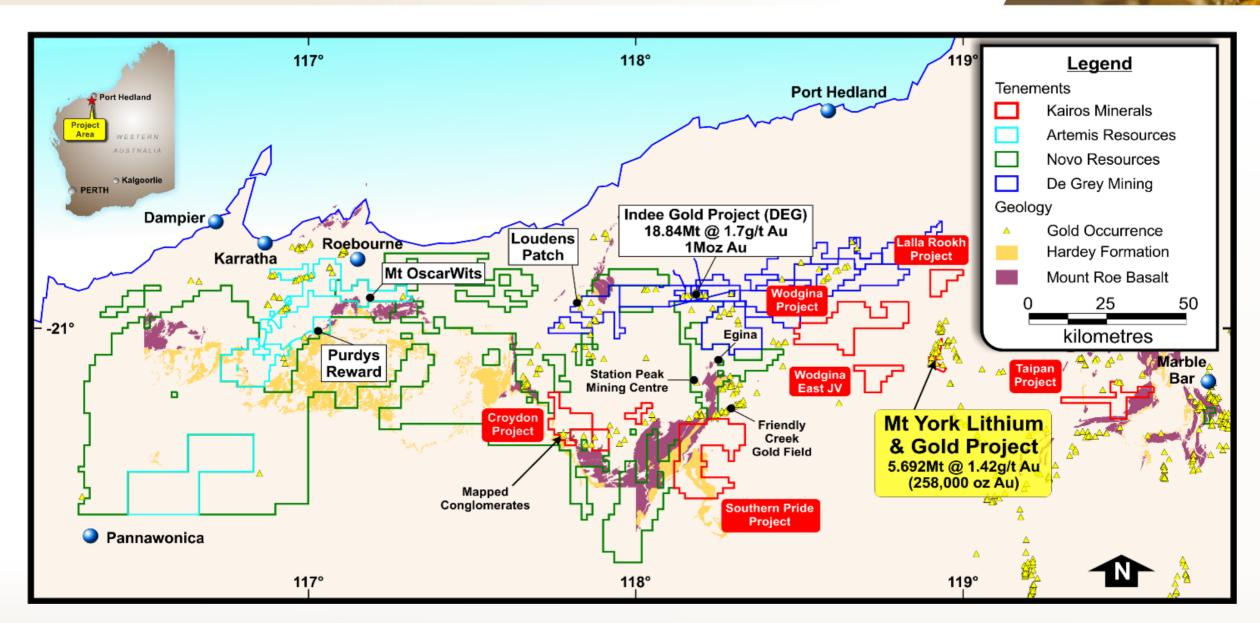
For full Mineral Resource Statement for Mount York, including resource classifications, see Slides 18 and 19 and ASX Announcement – 5 October 2016



Targeting large-scale mineralization, hidden under thin cover, in premier WA mining districts


KAI at the Centre of the Pilbara Conglomerate Gold Rush






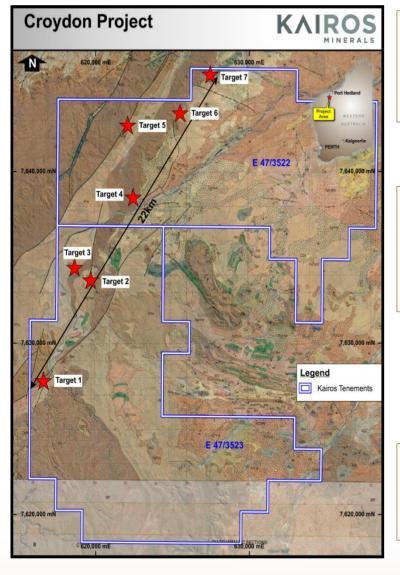
Croydon Project – Paleo-Placer Gold Potential







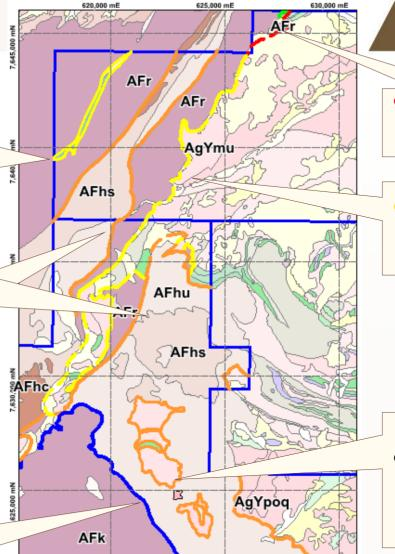
Croydon Project



 Roe Basalt (AFr) lying on Archean unconformity (Aog)

Hardey Sediments
 (AFhs) lying over the
 Roe Basalt (AFr)

 Hardey FW sediments (AFhu) over-lain by Kylena basalt (AFk)



kilometres

AFhu

 Roe Sediments (Afrs) lying on unconformity contact

 Roe Basalt (AFr) lying on Archean unconformity (Ag)

Hardey Sediments
 (AFhs) lying on Archean unconformity (Aog)

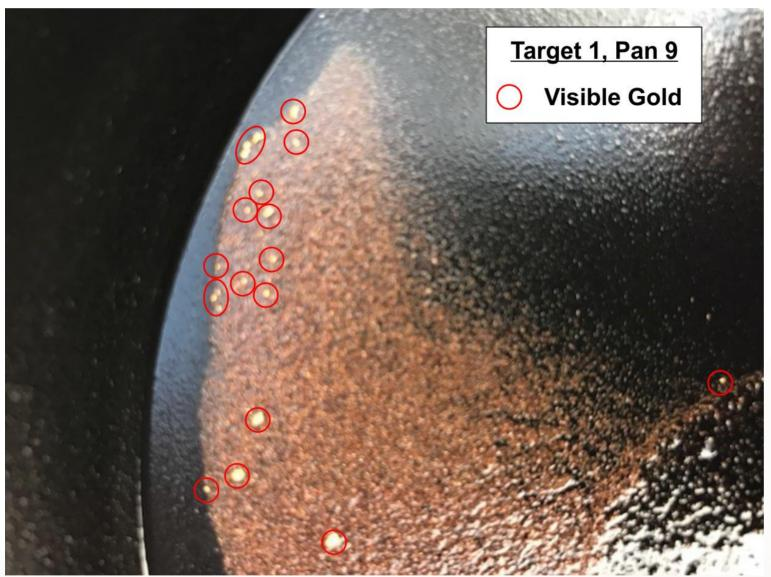
Croydon Project – Target 1





Croydon Project – Target 1







Croydon Project – Targets 3 and 4

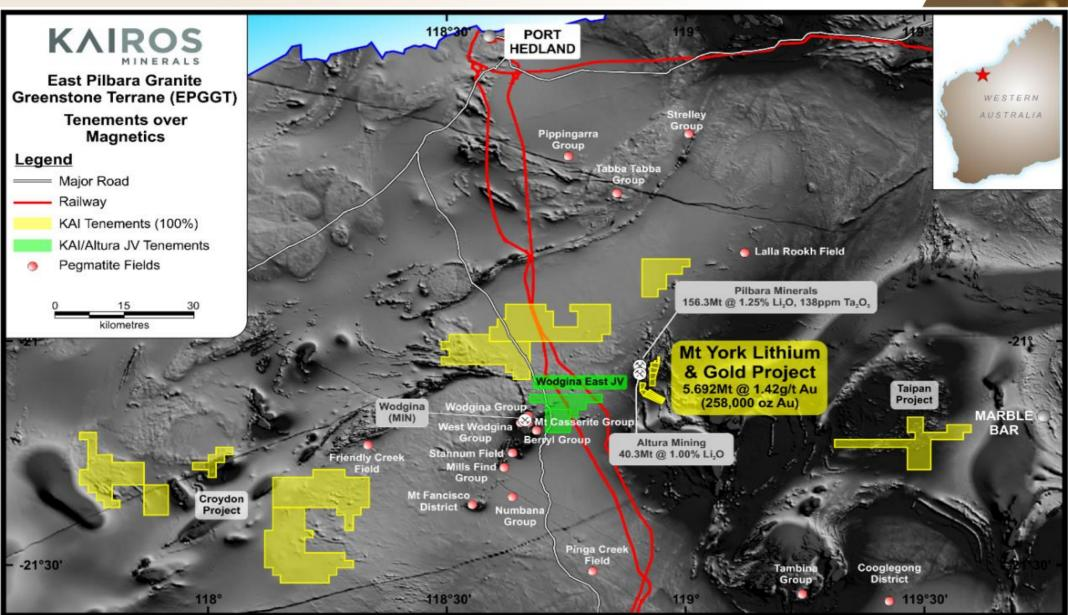






Mount York Gold-Lithium Project





Mount York Gold – Lithium Project



- Results from recent 2,600m extensional drilling confirm significant gold mineralisation with a combined strike of +3km and open
- Significant recent results include:

KMYC020: 11m @ 6.97g/t Au from 112m, including:

2m @ 33.39g/t Au from 114m

KMYC021: 30m @ 1.30g/t Au from 77m, including:

7m @ 2.23g/t Au from 102m

KMYC022: 22m @ 1.18g/t Au from 77m, including:

4m @ 2.73g/t Au from 92m

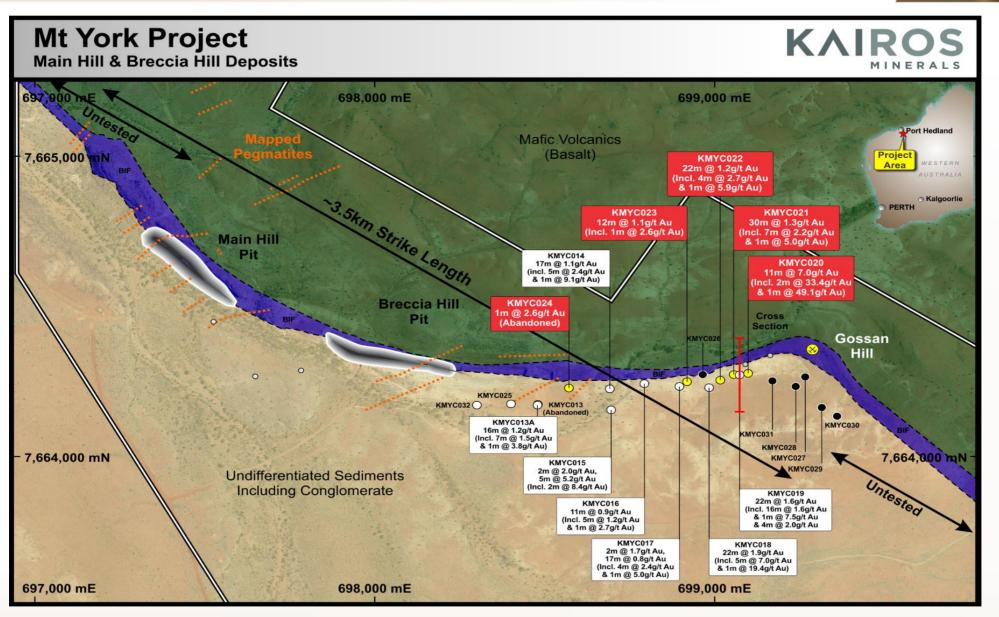
KMYC023: 12m @ 1.05g/t Au from 32m, including:

1m @ 2.58g/t Au from 32m



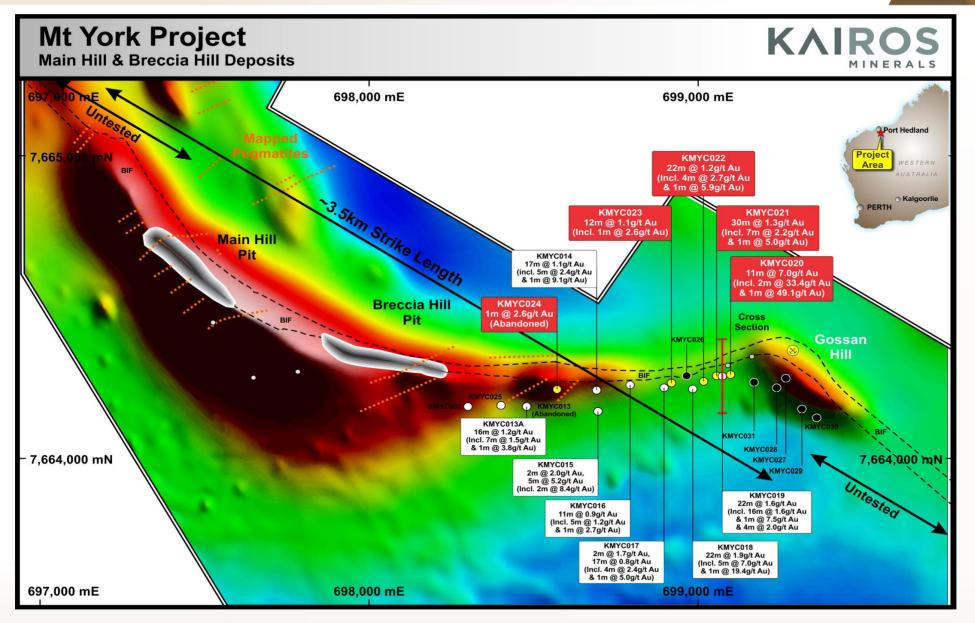
Mount York – Main Hill & Breccia Hill Deposits





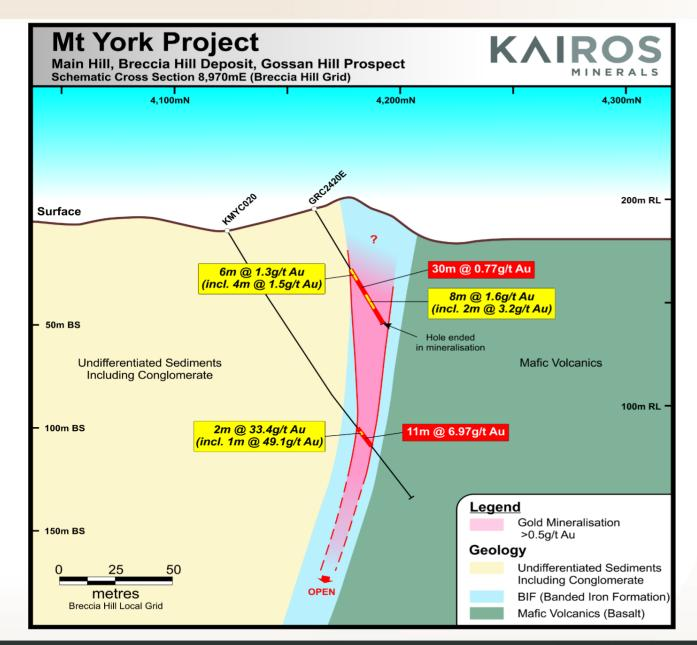
Mount York – Main Hill & Breccia Hill Deposits





Mount York – Main Hill & Breccia Hill Deposits





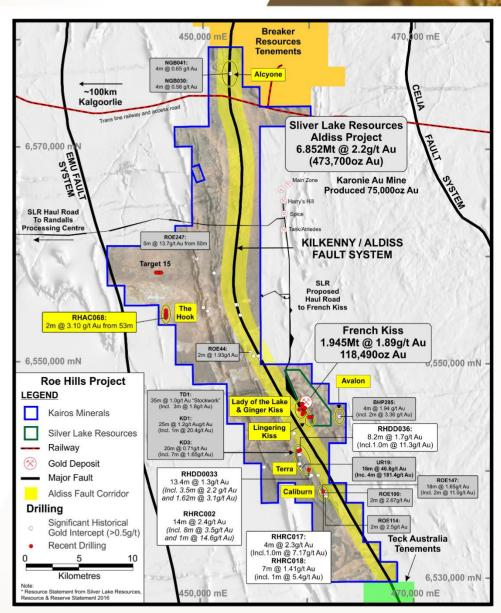


Brecciated BIF outcrop at Main Hill – Breccia Hill

Roe Hills Gold Project - Outstanding Gold Potential



- Results from Phase 1 reconnaissance drilling confirm significant gold mineralisation at all three key prospect areas tested: combined strike of +3km and open
- Significant results include:
 - ▶ 14m @ 2.39g/t gold from 79m (Terra Prospect)
 - ▶ 21m @ 1.06g/t gold from 94m (Lady of the Lake Prospect)
 - ▶ 54m @ 0.52g/t gold from 4m (Lady of the Lake Prospect)
 - ▶ 16m @ 0.87g/t gold from 106m (Talc Lake Prospect)
- Drilling indicates potential for Roe Hills to host significant gold mineralisation along largely untested strike length of +40km along Aldiss Fault system
- 2,000m RC drilling commenced late November




Roe Hills Gold Project – Outstanding Gold Potential













Summary – Key Investment Takeaways



High quality strategic ground position at epicentre of Pilbara conglomerate gold rush

Initial exploration success at Croydon Project, Pilbara WA

258,000oz Au resource at Mt York with outstanding upside

Large scale mineralistion potential in new gold district at Roe Hills ~120km east of Kalgoorlie, WA

Well-funded with ~\$9M cash at bank, strong shareholder base







Competent Person's Statements



COMPETENT PERSON STATEMENT - RESOURCES

The information in this report that relates to the Mineral Resources based on information compiled by Mr Christopher Speedy who is a Member of Australian Institute of Geoscientists working for Auralia Consulting Pty Ltd. Mr Speedy has sufficient experience which is relevant to the style of mineralisation and type of deposit under consideration and to the activity which he is undertaking to qualify as a Competent Person (CP) as defined in the 2012 Edition of the Australasian Code for Reporting of Exploration Results, Mineral Resources and Ore Reserves. Mr Speedy consents to the inclusion in the report of the matters based on his information in the form and context in which it appears. Where the Company refers to the Mineral Resources in this report (referencing this release made to the ASX), it confirms that it is not aware of any new information or data that materially affects the information included in the announcement and all material assumptions and technical parameters underpinning the resource estimate with that announcement continue to apply and have not materially changed.

COMPETENT PERSON STATEMENT – EXPLORATION RESULTS

The information in this report that relates to Exploration Results or Mineral Resources is based on information compiled and reviewed by Mr Steve Vallance, who is a the Technical Manager for Kairos Minerals Ltd and who is a Member of The Australian Institute of Geoscientists. Mr Vallance has sufficient experience which is relevant to the style of mineralisation and type of deposits under consideration and to the activity which he is undertaking to qualify as a Competent Person as defined in the 2012 Edition of the 'Australasian Code for Reporting of Exploration Results, Mineral Resources and Ore Reserves.' (the JORC Code 2012). Mr Vallance has consented to the inclusion in the report of the matters based on his information in the form and context in which it appears. The Australian Securities Exchange has not reviewed and does not accept responsibility for the accuracy or adequacy of this release.

Contributing Technical Team:

- Mr Terry Topping
- Mr Neil Hutchison
- Mr Steve Vallance
- Dr Nigel Brand

Reference	ASX Announcement
1	Pilbara Minerals Limited (ASX: PLS) December Quarterly Report 2017
2	Altura Mining Limited (ASX: AJM) December Quarterly Report 2017

Mount York – Hinge Zone



- Recent successful drilling confirms potential of entire
 ~2km strike at Main and Breccia Hill BIF
- Key structural target with potential to rapidly expand the current resource
- Three diamond drill-holes:
 - Wide, high-grade gold intercepts located well outside the existing resource envelope
 - Indicate Main Hill and Breccia Hill are linked, and gold system is significantly larger than thought
 - Confirms stacked lodes remain untested near surface and are open both up- and down-dip,

